
NANOSECOND TUNABLE LASERS

NT230 • NT242 • NT252 • NT270 • NT342 • NT350 • NT370 PhotoSonus • PhotoSonus X

NT252 SERIES



BENEFITS

- High repetition rate (1000 Hz) enables fast data collection
- End diode pumping and water-free technology ensure high reliability and low maintenance costs
- Superior tuning resolution (1 – 2 cm⁻¹) allows recording of high quality spectra
- High integration level saves valuable space in the laboratory
- In-house design and manufacturing of complete systems, including pump lasers, guarantees on-time warranty and post warranty services and spares supply
- Variety of control interfaces: USB, RS232, LAN and WLAN ensures easy control and integration with other equipment
- Attenuator and fiber coupling options facilitate incorporation of NT252 systems into various experimental environments

NT252 series tunable laser systems integrates into a single compact housing a nanosecond Optical Parametric Oscillator (OPO) and Diode-Pumped Solid–State (DPSS) Q-switched pump laser.

Diode pumping enables fast data acquisition at high pulse repetition rates up to 1 kHz while avoiding frequent flashlamp changes that are common when flashlamp pumped lasers are used. Special cooling technology eliminates the need for tap water, thus further reducing running and maintenance costs. All lasers feature motorized tuning across the specified tuning range. The output wavelength can be set from control pad with backlit display that is easy to read even while wearing laser safety glasses. Alternatively, the laser can be also controlled from personal computer using supplied LabVIEW[™] drivers.

High conversion efficiency, stable output, easy maintenance and compact size make our systems excellent choice for many applications. Tunable Wavelength UV-NIR Range DPSS Lasers

FEATURES

- Integrates DPSS pump laser and OPO into a single housing
- Dry, no water inside!
- Hands-free no-gap wavelength tuning from 335 to 2600 nm
- 1000 Hz pulse repetition rate
- More than 1.1 mJ output pulse energy in NIR
- ▶ 3-6 ns pulse duration
- Remote control via key pad or PC

APPLICATIONS

- Photoacoustic imaging
- Laser-induced fluorescence spectroscopy
- Pump-probe spectroscopy
- Photobiology
- Remote sensing
- Metrology

Accessories and Optional Items

Option	Features
-SH	Tuning range extension in UV range (335 – 670 nm) by second harmonic generation
-H, -2H	1064 and 532 nm output via separate port
-FC	Fiber coupler
-Attn	Attenuator option

Picosecond Lasers

High Intensity Lasers

Other Ekspla Products

76

NT252 SERIES

SPECIFICATIONS 1)

Model	NT252
OPO	
Wavelength range	
Signal	670–1063 nm
Idler	1064–2600 nm
SH	335–670 nm
Pulse energy ²⁾	
OPO	1100 μJ at 750 nm
SH	200 μJ at 400 nm
Pulse repetition rate	1000 Hz
Linewidth ³⁾	<8 cm ⁻¹
Tuning resolution ⁴⁾	
Signal	1 cm ⁻¹
Idler	1 cm ⁻¹
SH	2 cm ⁻¹
Polarization	
Signal	horizontal
Idler	vertical
SH	horizontal
Typical beam diameter ^{5) 6)}	3 × 6 mm
PUMP LASER	
Pump wavelength ⁷⁾	532 nm
Typical pump pulse energy ⁸⁾	4 mJ
Pulse duration ⁹⁾	4 – 6 ns
Pulse energy stability (StdDev)	<2.5 %
PHYSICAL CHARACTERISTICS	
Unit size (W × L × H)	456 × 1040 × 297 mm
Power supply size ($W \times L \times H$)	520 × 400 × 300 mm
Umbilical length	2.5 m
OPERATING REQUIREMENTS	
Cooling	air-cooled
Room temperature	18–27 °C
Relative humidity	20-80 % (non-condensing)
Power requirements	100–240 V AC, single phase 50/60 Hz
Due to continuous improvement, all specifications are subject to change. Parameters marked typical are illustrative; they are indications of typical performance and will vary with each unit we manufacture. Unless stated otherwise, all specifications are	 Measured at the wavelength indicated in the "Pulse energy" specification row. Beam diameter is measured at the 1/e² level at the laser output and can vary depending on the pump pulse energy.

- Unless stated otherwise, all specifications are measured at 750 nm and for basic system without options.
- ²⁾ Please refer to tuning curves for typical outputs at other wavelengths.
- ³⁾ In signal and idler range.
- For manual input from PC. When wavelength is controlled from keypad, tuning resolution is 0.1 nm for signal, 1 nm for idler and 0.05 nm for SH.
- the pump pulse energy.
- 7) Separate output port for the 2nd and other harmonic are optional.
- The pump laser pulse energy will be optimized for best OPO performance. The actual pump laser output can vary with each unit we 8) manufacture.
- ⁹ Measured at FWHM level with photodiode featuring 1 ns rise time and 300 MHz bandwidth oscilloscope.





NANOSECOND TUNABLE LASERS

NT252 SERIES

PERFORMANCE

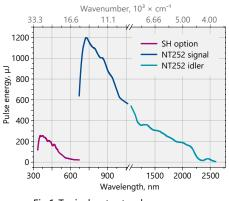


Fig 1. Typical output pulse energy of the NT252-SH tunable laser

OUTLINE DRAWINGS

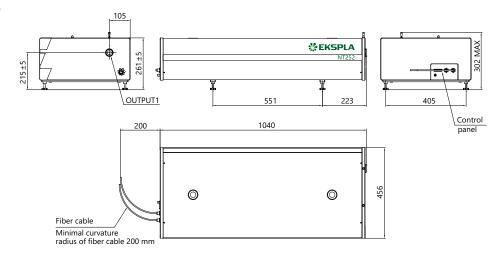


Fig 3. NT252 series laser head dimensions

ORDERING INFORMATION

Note: Laser must be connected to the mains electricity all the time. If there will be no mains electricity for longer that 1 hour then laser (system) needs warm up for a few hours before switching on.

NT252-SH-2H

Model	Options: 2H → extra 532 nm output
Optional tuning range extension: SH \rightarrow 335–670 nm	H \rightarrow extra 1064 nm output

Picosecond Lasers

