#### NANOSECOND LASERS

NL200 • NL210 • NL230 • NL300 • NL740

# NL230 SERIES



### BENEFITS

- Short duration 3 6 ns pulses ensures strong interaction with material, are highly suitable for LIBS
- User selectable wavelength single axis output is superior for experiments, where alternating wavelengths are required, like material ablation, LIBS
- Rugged, monolithic design enables laser usage in hash environment
- Diode pumped design provides quiet operation, eliminates the irritation of flash light
- Variety of interfaces USB, RS232, LAN, WLAN ensures easy control and integration with other equipment

The NL230 series diode-pumped short nanosecond lasers are designed to produce high-intensity, highbrightness pulses and are targeted for applications such as material ablation, Light Detection And Ranging (LIDAR), remote sensing, mass spectroscopy, OPO, Ti:Sapphire or dye laser pumping and many more. Diode pumping allows maintenancefree laser operation for an extended period of time - more than 3 years for an estimated eight working hours per day.

Because laser head components are placed in a robust, sealed and precisely machined monolithic aluminium block, this laser can reliably work in a harsh industrial environment with applications such as laser-induced breakdown spectroscopy (LIBS).

Second and third harmonic options allows for an expanded range of applications, where high pulse energy and high pulse to pulse stability are required.

For easy and seamless control and integration with other industrial equipment, the NL230 series laser is equipped with USB/RS232 interfaces and can be externally triggered with a jitter as low as < 0.5 ns rms.

NL230 series lasers are designed to work reliably 24/7 in an industrial environment.

### High Energy Q-switched DPSS Nd:YAG Lasers

#### FEATURES

- ▶ Diode-pumped
- Rugged sealed laser cavity
- Up to 190 mJ at 1064 nm pulse energy
- ▶ Up to 100 Hz pulse repetition rate
- Short pulse duration in the 3-6 ns range
- Variable reflectivity output coupler for low-divergence beam
- Quiet operation: no more flashlamp firing sound
- Remote control via keypad and/or any controller running on any OS using REST API commands
- Optional temperature-stabilized second and third harmonic generators
- Electromechanical shutter (optional)
- ▶ Easy replaceable output window

### APPLICATIONS

- LIBS (Light Induced Breakdown Spectroscopy)
- Material ablation
- ▶ OPO pumping
- ▶ Remote Sensing
- LIDAR (Light Detection And Ranging)
- Mass Spectroscopy
- ▶ LIF (Light Induced Fluorescence)

**Picosecond Lasers** 

58

High Intensity Lasers



## **NL230** SERIES

### SPECIFICATIONS <sup>1)</sup>

Model	NL231-50	NL231-100				
Pulse energy (not less than) <sup>2)</sup>						
at 1064 nm	190 mJ	150 mJ				
at 532 nm <sup>3)</sup>	110 mJ	90 mJ				
at 355 nm 4)	55 mJ	40 mJ				
Pulse energy stability (StdDev) 5)						
at 1064 nm	<19	<1%				
at 532 nm	< 2.5 %					
at 355 nm	< 3.5 %					
Pulse repetition rate	50 Hz	100 Hz				
Power drift <sup>6)</sup>	< ±1	%				
Pulse duration 7)	3-6	6 ns				
Linewidth	<1 cm <sup>-1</sup> at <sup>-1</sup>	at 1064 nm				
Beam profile <sup>8)</sup>	"Top Hat" in near field and clo	field and close to Gaussian in far field				
Beam divergence <sup>9)</sup>	-	< 0.8 mrad				
Beam pointing stability (StDev) <sup>10)</sup>	≤ 60 μ	rad				
Polarization		linear, > 95 % at 1064 nm				
Typical beam diameter <sup>11)</sup>	5 mm					
Optical pulse jitter (StDev)						
Internal triggering regime	< 0.5 ns					
External triggering regime	< 0.5 ns					
Typical warm-up time	10 min					
PHYSICAL CHARACTERISTICS						
Laser head size (W × L × H)	251 × 291 × 167 ± 3 mm					
Power supply unit ( $W \times L \times H$ )						
Desktop case	470 × 390 × 140 ± 3 mm					
19" module	483 × 390 × 1					
External chiller	inqui					
Umbilical length	3 m					
OPERATING REQUIREMENTS						
Cooling (air cooled) <sup>12)</sup>	external	external chiller				
Ambient temperature	18-30	30 °C				
Relative humidity (non-condensing)	20-80	80 %				
Power requirements	100–240 V AC, single	gle phase, 50/60 Hz				
Power consumption		<1.0 kW				
Cleanliness of the room	not worse than ISO Class 9					
Due to continuous improvement, all specifications are subject to change. The parameters marked typical may vary with each unit we manufacture. Unless stated otherwise all specifications are measured at 1064 nm and for basic system without options.	<ul> <li><sup>6)</sup> Measured over 8 hours period after 20 min warm-up when ambient temperature variation is less than ± 2 °C and humidity &lt;± 5%.</li> <li><sup>7)</sup> FWHM.</li> <li><sup>8)</sup> Near field (at the output aperture) TOP HAT fit is &gt;80%.</li> <li><sup>9)</sup> Full angle measured at the 1/e<sup>2</sup> level.</li> </ul>	VISIEL AND/OF INVISIE LASE RADAUTO VISIEL AND/OF INVISIE LASE RADAUTO RELECTO OR SOLVED OF OR SOLVED REFLECTO OR SOLVED TO RECT REFLECTO OR SOLVED TO RECT Max 100 nd, pulse 3 - 6m CLASS VILASER REDOUCT				
higher energy (up to 350 mJ at 50 Hz, 250 mJ at 100 Hz) custom models. With H230SHC or H230STHC harmonic generator module.	<ul> <li><sup>50</sup> Full angle measured at the I/e<sup>-</sup> level.</li> <li><sup>10</sup> Beam pointing stability is evaluated as movement of the beam centroid in the focal plane of a focusing element.</li> </ul>					

- generator module. With H230THC or H230STHC generator modules.
- $^{\scriptscriptstyle 5)}$  Averaged from pulses, emitted during 30 sec time interval.

4)

- <sup>11)</sup> Beam diameter is measured at 1064 nm at the  $1/e^2$  level.
- <sup>12)</sup> Adequate room air conditioning should be provided.



### NL230 SERIES

### PERFORMANCE

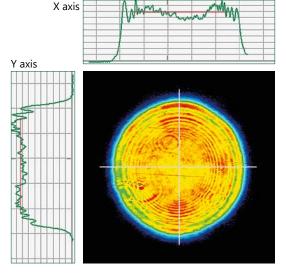
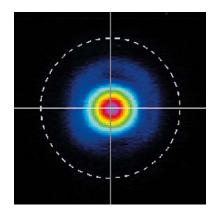


Fig 1. NL230 laser typical near field beam profile

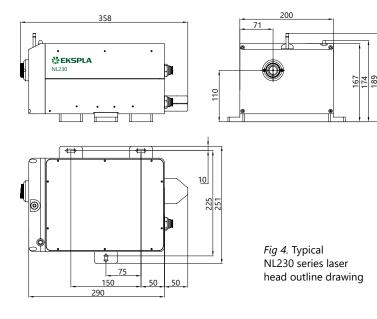


*Fig 2*. NL230 laser typical far field beam profile

Measure	P1.ddelay	P2.width	P3.area		1			 			
value	72.011 ns	5.507 ns	2.358455 mVs				-				
mean	72.044 ns	5.482 ns	2.355738 mVs			-	_	A		-	-
min	71.456 ns	5.167 ns	2.277066 mVs					 1.11			
max	72.552 ns	5.970 ns	2.409653 mVs			_			6		
sdev	156.11 ps	81.27 ps	16.89196 pVs	2					L	-	
num	4.697 × 10 <sup>3</sup>	4.697 × 10 <sup>3</sup>	4.697 × 10 <sup>3</sup>								1

Fig 3. NL230 laser pulse waveform

### OUTLINE DRAWINGS



### ORDERING INFORMATION

NL231-I	H230THC
Model	Optional harmonic generator modules

Note: Laser must be connected to the mains electricity all the time. If there will be no mains electricity for longer that 1 hour then laser (system) needs warm up for a few hours before switching on.



60

