Q2 series

FEATURES

Up to 80 mJ pulse energy and up to 2 W average power

Up to 100 Hz pulse repetition rate

Air cooled (water-free)

5 – 10 ns pulse duration

Smoothly variable pulse repetition rate for 1053 nm output wavelength models

> 2 G shot lifetime of pump diodes

Built-in sync pulse generator for triggering of user equipment

Remote monitoring and control via built-in **Ethernet** interface

Optional 2 – 3 ns pulse duration at up to 60 mJ pulse energy (short cavity version)

Optional attachable attenuator for fundamental wavelength

Optional attachable pulse energy monitor

Optional attachable 2nd harmonic generator

Optional stand-alone 2nd, 3rd, 4th or 5th harmonic generator

Optional two-channel pulse generator

Optional attachable beam guiding module

Optional stand-alone air-purging unit for long lifetime of UV optics

APPLICATIONS

Light Induced Breakdown Spectroscopy (LIBS)

Light Detection And Ranging (LIDAR)

LCD repair

Laser ablation/cleaning

Time-of-Flight Spectroscopy (TOFS)

Light Induced Fluorescence (LIF) Spectroscopy

Flash photolysis

Pulsed Light Deposition (PLD)

Ophthalmology

Time-domain thermoreflectance (TDTR)



DIODE PUMPED AIR-COOLED Q-SWITCHED LASER



Q2 series diode pumped, fully air-cooled, Q-switched laser designed for wide range of applications that require high peak power pulses.

Our innovative water-free laser crystal end-pumping technology allows to produce Gaussian-like, low divergence laser beam. At the same time, Q2 is versatile platform that can be configured in many ways. It can be configured for 80 mJ pulse energy at 10 Hz pulse repetition rate. For high repetition rate configuration laser can produce up to 20 mJ at 100 Hz. The laser can configured to emit 1053 nm or 1064 nm wavelength from Nd:YLF or Nd:YAG laser crystals respectively. Due athermal properties of Nd:YLF crystal, at 1053 nm the laser can operate from single shot to maximum pulse repetition rate without changes in beam divergence or profile.

In short cavity configuration pulse duration can be reduced by 50% in comparison to standard configuration. Peak power of pulse can reach more than 30 MW at pulse energy up to 60 mJ.

Thermo-electric cooler based temperature control system eliminate risks associated with water cooling (leaks, organic contamination etc.) and reduce maintenance costs. If requested, standard fan-cooled heatsink can be detached from the laser body and laser can be mounted on user-supplied cold plate or other cooling system.

Innovative laser design resulted in compact, user-friendly turnkey system that requires little maintenance.

There is no chillers or bulky power supplies that one needs fit under the table. All laser electronics is integrated into Q2 housing and the only external modules are lightweight controller box that provides laser control interfaces and mains adapter that provides 12 or 28 VDC, 30 – 100 W powering (depending on model).

Laser is controlled trough Ethernet port via build-in webserver. There is no need to install control software – any computer or even cell phone with modern web-browser will be able to control Q2. API is also provided for integration with user devices.

Low jitter triggering pulses for user equipment are available with up to 300 or 450 μ s lead in internal triggering mode, depending on lasing wavelength. In external triggering mode, laser pulsing can be externally triggered from delay generator.

Laser functionality can be further extended by wide range of auxiliary equipment:

- > Attachable second harmonic generator, model SHG.
- > Stand-alone up to fifth harmonic generators of H-SMART series.
- > Attachable motorized attenuator for fundamental wavelength.
- Attachable pulse energy monitor with analog and/or digital output.
- Stand-alone two-channel pulse generator for smoothly variable pulse repetition rate, burst, double-pulse and other user-configurable modes of operation.
- > Attachable low power laser beam guiding module.
- Stand-alone air purging unit for long lifetime of UV optics, when used together with HSMART harmonics generator.

SPECIFICATIONS AT **10 Hz** PULSE REPETITION RATE ¹⁾

MODEL	Q2							
MODEL	-B10	-C10	-D10	-E10	-F10			
Wavelength		1053 or 1064 nm						
Pulse repetition rate 2)		10 Hz						
Pulse energy 3)	10 mJ	20 mJ	35 / 40 mJ	60 / 65 mJ	80 mJ			
Typical pulse duration 4)	< 8	3 ns	< 7	ns ns	< 5 ns			
Pulse energy stability 5)			< 0.5 % RMS					
Power drift 6)			± 3.0 %					
Beam profile		bell-shap	ed, >80% fit to	Gaussian				
Beam divergence 7)	< 1.5	mrad		< 1 mrad				
Polarization		1	inear, horizonta	al				
Typical beam diameter 8)	1.5	mm	2.0 mm	3.0 mm	4.0 mm			
Jitter ⁹⁾			< 0.5 ns RMS					
OPTIONAL HARMONICS GEN Pulse energy ³⁾	VERATOR 10)							
532 / 526.5 nm	5 mJ	10 mJ	17 / 20 mJ	30 / 32 mJ	40 mJ			
355 / 351 nm	3 mJ	6 mJ	10 / 12 mJ	18 / 20 mJ	24 mJ			
266 / 263 nm	1.5 mJ	3 mJ	5 / 6 mJ	9 / 10 mJ	12 mJ			
213 / 211 nm	0.5 mJ	1 mJ	2 / 2.5 mJ	3.5 / 4 mJ	5 mJ			
OPTIONAL ATTENUATOR 11)								
Transmission range			0.5 - 95 %					
DIMENSIONS								
Laser head (W×L×H)		160	$0 \times 230 \times 141 \text{ m}$	nm³				
Controller unit (W×L×H)		10	$8 \times 191 \times 59 \text{ m}$	m³				
Power adapter (W×L×H) 12)		50 ×	$125 \times 31 \text{ mm}^3 \text{ t}$	ypical				
OPERATING REQUIREMENTS	S							
Cooling requirements			air cooled					
Ambient temperature			15 – 30 °C					
Relative humidity		10 – 8	0 % (non-conde	ensing)				
Mains voltage		90 – 230 VAC	C, single phase,	47 – 63 Hz ¹³⁾				
Average power consumption	30	W	40 W	50 W	60 W			









- Due to continuous improvements all specifications are subject to change. Unless stated otherwise all specifications are measured at fundamental wavelength and maximum pulse repetition rate. The parameters marked typical are not specifications. They are indications of typical performance and will vary with each unit we manufacture.
- Factory-set pulse repetition rate is fixed at max repetition rate shown in the table. In internal triggering mode repetition rate can be divided by integer number down to ft/2, ft/3, ft/4... I Hz.
- 3) When pul se energy is presented in xx/yy format, first number is for 1064 nm wavelength version, secondfor 1053 nm version.
- 4) At FWHM level at fundamental wavelength, measured with 350 ps rise time photodiode. Short pulse duration version is available, with pulse duration shorter by approx 50%. Inquire for detailed specifications.
- Measured during 30 seconds operation after warm-up.
- 6) Over 8 hour period after 20 minutes of warm-up when ambient temperature variation is less than ±2 °C.
- $^{7)}$ Full angle measured at the 4σ level.
- 8) Beam diameter is measured 20 cm from laser output at the 4σ level.
- 9) In respect to falling edge of pump diode triggering pulse.
- 10) Q2 is compatible with our attachable second harmonic generator (model SHG) and all models of stand-alone H-SMART harmonics generator. Pulse energies presented here are maximum values. Please refer to harmonic generator datasheets for detailed specifications.
- Motorized attenuator intended to be attached to the laser housing. Transmission can be changed remotely trough laser web-server control interface.
- Power adapter dimensions might differ from indicated here, depending on model.
- 13) Laser can be powered from appropriate 12 or 28 VDC power source. Please inquire for details.



SPECIFICATIONS AT 20 -50 Hz PULSE REPETITION RATE 1)

MODEL		Q2										
	-B20	-C20	-D20	-E20	-D33	-E33	-B50	-C50	-D50			
Wavelength		1	053 or 1064 n	m		1064 nm	1053 or	1053 or 1064 nm 106				
Pulse repetition rate 2)		20	Hz		33.3	3 Hz	50 Hz					
Pulse energy 3)	10 mJ	20 mJ	35 / 40 mJ	60 / 65 mJ	40 mJ	60 mJ	10 mJ	20 mJ	40 mJ			
Typical pulse duration 4)	< 7	' ns		< 5	ns	< 7 ns	< 6 ns	< 5 ns				
Pulse energy stability 5)		< 0.5 % RMS										
Power drift 6)		± 3.0 %										
Beam profile		bell-shaped, >80% fit to Gaussian										
Beam divergence 7)	<1.5	<1.5 mrad <1 mrad										
Polarization		linear, horizontal										
Typical beam diameter 8)	1.5	mm	3.0 mm 4.0 mm 1.5 mm 2.5 mm 3.5						3.5 mm			
Jitter 9)		< 0.5 ns RMS										

OPTIONAL HARMONICS GENERATOR 10)

Pulse energy

532 / 526.5 nm	5 mJ	10 mJ	17 / 20 mJ	30 / 32 mJ	20 mJ	30 mJ	5 mJ	10 mJ	20 mJ
355 / 351 nm	3 mJ	6 mJ	10 / 12 mJ	18 / 20 mJ	12 mJ	18 mJ	3 mJ	6 mJ	12 mJ
266 / 263 nm	1.5 mJ	3 mJ	5 / 6 mJ	9 / 10 mJ	6 mJ	9 mJ	1.5 mJ	3 mJ	6 mJ
213 / 211 nm	0.5 mJ	1 mJ	2 mJ	3 mJ	1.8 mJ	2.5 mJ	0.5 mJ	1 mJ	1.5 mJ

OPTIONAL ATTENUATOR 11)

Transmission range		1 – 95 %		
Transmission range		1 /0 /0		

DIMENSIONS

Laser head (W×L×H)	$160 \times 230 \times 141 \text{ mm}^3$	
Controller unit (W×L×H)	$108 \times 191 \times 59 \text{ mm}^3$	
Power adapter (W×L×H) 12)	$192 \times 178 \times 46 \text{ mm}^3 \text{ typical}$	

OPERATING REQUIREMENTS

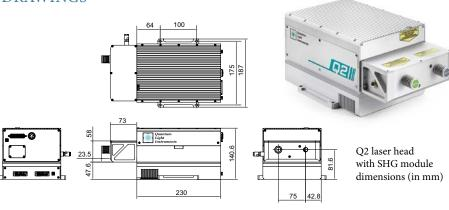
Cooling requirements		air cooled									
Ambient temperature		15 – 30 °C									
Relative humidity		10 – 80 % (non-condensing)									
Mains voltage		90 – 230 VAC, single phase, 47 – 63 Hz ¹³⁾									
Average power consumption	30 W										





- Due to continuous improvements all specifications are subject to change. Unless stated otherwise all specifications are measured at fundamental wavelength and maximum pulse repetition rate. The parameters marked typical are not specifications. They are indications of typical performance and will vary with each unit we manufacture.
- ²⁾ Factory-set pulse repetition rate is fixed at max repetition rate shown in the table. In internal triggering mode repetition rate can be divided by integer number down to f/2, f/3, f/4,... 1 Hz.
- 3) When pul se energy is presented in xx/yy format, first number is for 1064 nm wavelength version, second – for 1053 nm version.
- ⁴⁾ At FWHM level at fundamental wavelength, measured with 350 ps rise time photodiode. Short pulse duration version is available, with pulse duration shorter by approx 50%. Inquire for detailed specifications.
- Measured during 30 seconds operation after warm-up.
- 6) Over 8 hour period after 20 minutes of warmup when ambient temperature variation is less than ±2 °C.
- ⁷⁾ Full angle measured at the 4σ level.
- ⁸⁾ Beam diameter is measured 20 cm from laser output at the 4σ level.
- 9) In respect to falling edge of pump diode triggering pulse.
- 10) Q2 is compatible with our attachable second harmonic generator (model SHG) and all models of stand-alone H-SMART harmonics generator. Pulse energies presented here are maximum values. Please refer to harmonic generator datasheets for detailed specifications.
- ¹¹⁾ Motorized attenuator intended to be attached to the laser housing. Transmission can be changed remotely trough laser web-server control interface.
- Power adapter dimensions might differ from indicated here, depending on model.
- 13) Laser can be powered from appropriate 12 or 28 VDC power source. Please inquire for details.

DRAWINGS





SPECIFICATIONS AT 100/200 Hz PULSE REPETITION RATE 1)

MODEL	Q2								
MODEL	-200	-100	-A100	-B100	-C100				
Wavelength			1064 nm						
Pulse repetition rate 2)	200 Hz 100 Hz								
Pulse energy 3)	1 mJ 2.5 mJ		5 mJ	10 mJ	20 mJ				
Typical pulse duration 4)	< 10 ns < 8 ns								
Pulse energy stability 5)	< 0.5 % RMS								
Power drift 6)	± 3.0 %								
Beam profile		bell-shap	ed, >80% fit to	Gaussian					
Beam divergence 7)	<2 r	nrad	<1.5	mrad	<1 mrad				
Polarization		1	inear, horizonta	al					
Typical beam diameter 8)	1.5	mm	2.0 mm	2.5 mm	3.5 mm				
Jitter 9)			< 0.5 ns RMS						
OPTIONAL HARMONICS GENE Pulse energy	ERATOR 10)								
532 nm	0.5 mJ	1.25 mJ	2.5 mJ	5 mJ	10 mJ				
355 nm	0.25 mJ	0.7 mJ	1.5 mJ	3 mJ	6 mJ				
266 nm	0.1 mJ	0.3 mJ	0.7 mJ	1.5 mJ	3 mJ				
213 nm	0.02 mJ	0.1 mJ	0.25 mJ	0.5 mJ	1 mJ				
OPTIONAL ATTENUATOR 11)									
Transmission range			1 – 95 %						
DIMENSIONS									
Laser head (W×L×H)		160	0 × 230 × 141 m	nm³					
Controller unit (W×L×H)		10	8 × 191 × 59 m	m³					
Power adapter (W×L×H) 12)		192 ×	$178 \times 46 \text{ mm}^3$	typical					
OPERATING REQUIREMENTS									
Cooling requirements			air cooled						
Ambient temperature			15 – 30 °C						
Relative humidity		10 - 80	0 % (non-conde	ensing)					
Mains voltage		90 – 230 VAC	C, single phase,	47 – 63 Hz ¹³⁾					
Average power consumption	40 W	50 W	70 W	80 W	100 W				





- Due to continuous improvements all specifications are subject to change. Unless stated otherwise all specifications are measured at fundamental wavelength and maximum pulse repetition rate. The parameters marked typical are not specifications. They are indications of typical performance and will vary with each unit we manufacture.
- Factory-set pulse repetition rate is fixed at max repetition rate shown in the table. In internal triggering mode repetition rate can be divided by integer number down to f/2, f/3, f/4... 1 Hz.
- 3) When pul se energy is presented in xx/yy format, first number is for 1064 nm wavelength version, second – for 1053 nm version.
- 4) At FWHM level at fundamental wavelength, measured with 350 ps rise time photodiode. Short pulse duration version is available, with pulse duration shorter by approx 50%. Inquire for detailed specifications.
- 5) Measured during 30 seconds operation after warm-up.
- 6) Over 8 hour period after 20 minutes of warm-up when ambient temperature variation is less than ±2 °C.
- 7) Full angle measured at the 4σ level.
- 8) Beam diameter is measured 20 cm from laser output at the 4σ level.
- 9) In respect to falling edge of pump diode triggering pulse.
- 10) Q2 is compatible with our attachable second harmonic generator (model SHG) and all models of stand-alone H-SMART harmonics generator. Pulse energies presented here are maximum values. Please refer to harmonic generator datasheets for detailed specifications.
- Motorized attenuator intended to be attached to the laser housing. Transmission can be changed remotely trough laser web-server control interface.
- Power adapter dimensions might differ from indicated here, depending on model.
- 13) Laser can be powered from appropriate 12 or 28 VDC power source. Please inquire for details.

AUXILIARY EQUIPMENT

Compatible with our attachable 2^{nd} harmonic generator, model SHG

Compatible with all our H-SMART series harmonic generators

Attachable motorized attenuator for fundamental wavelength beam

Attachable pulse energy monitor with analog and/or digital output

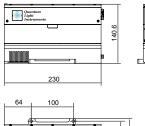
Stand-alone two-channel pulse generator

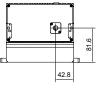
Attachable beam guiding module

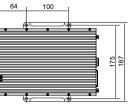
Optional stand-alone air-purging unit for long lifetime of UV optics

DRAWINGS

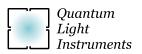








Q2 laser head dimensions (in mm)



Quantum Light Instruments Ltd. Mokslininku 6A LT-08412, Vilnius, Lithuania Phone: +370 5 250 3717 Fax: +370 5 250 3716

Email: sales@qlinstruments.com