PGx01 • PGx03 • PGx11 • PT277

PGx11 SERIES



PGx11 series optical parametric devices employ advanced design concepts in order to produce broadly tunable picosecond pulses with nearly Fourier-transform limited linewidth and low divergence. High brightness output beam makes the PGx11 series units an excellent choice for advanced spectroscopy applications.

Optical layout of PGx11 units consists of Synchronously pumped Optical Parametric Oscillator (SOPO) and Optical Parametric Amplifier (OPA). SOPO is pumped by a train of pulses at approx. 87 MHz pulse repetition rate. The output from SOPO consists of a train of pulses with excellent spatial and spectral characteristics, determined by the SOPO cavity parameters.

OPA is pumped by a single pulse temporally overlapped with SOPO output. After amplification at SOPO resonating wavelength, the PGx11 output represents a high intensity single pulse on top of a low-intensity train, while in all other spectral ranges (idler for PG411 and PG711, signal for PG511, also DFG stages) only a single high intensity pulse is present.

Three models designed for pumping by up to the 3rd harmonic of Nd:YAG laser are available.

Transform Limited Broadly Tunable Picosecond OPA

FEATURES

- > 2 cm⁻¹ or **0.8 cm⁻¹** linewidth
- High brightness picosecond pulses at 50 Hz or at up to 1 kHz pulse repetition rate
- Nearly Fourier-transform limited linewidth
- ▶ Low divergence <2 mrad
- Hands-free wavelength tuning
- Tuning range from 193 nm to 16000 nm
- ► PC control using USB (RS232 is optional) and LabVIEW[™] drivers
- Remote control via keypad

APPLICATIONS

- Time resolved pump-probe spectroscopy
- Laser-induced fluorescence
- Infrared spectroscopy
- Nonlinear spectroscopy: vibrational-SFG, surface-SH, Z-scan, pump probe
- Other laser spectroscopy applications

Available models

Model	Features
PG411	Model has a tuning range from 410 to 2300 nm and is optimized for providing highest pulse energy in the visible part of the spectrum. When combined with an optional Second Harmonic Generator (SHG) and Sum Frequency Generator (-DUV), it offers the widest possible tuning range – from 193 to 2300 nm.
PG511	Model has a tuning range 2300–10000 nm. PG411 and PG511 models are designed to be pumped by PL2230 series lasers with a 50 Hz pulse repetition rate.
PG711	Model has 1 kHz pulse repetition rate and uses DPSS mode-locked laser of the PL2210 series for pumping. When pumped with pulses of 90 ps duration, linewidths of less than 1 cm ⁻¹ were measured in the spectral range up to 16 μ m, which makes this device an excellent choice for time-resolved or nonlinear infrared spectroscopy.

Picosecond Lasers

High Intensity Lasers



PGx11 SERIES

Microprocessor based control system provides automatic positioning of relevant components, allowing hands free operation. Nonlinear crystals, diffraction grating and filters are rotated by ultra-precise stepper motors in microstepping mode, with excellent reproducibility. Precise nonlinear crystal temperature stabilization ensures long-term stability of generated wavelength and output power.

For customer convenience the system can be controlled through its USB type PC interface (RS232 is optional) with LabView[™] drivers or a remote control pad. Both options allow easy control of system settings. Available standard models are summarized in a table below. Please inquire for custom-built versions.

SPECIFICATIONS ¹⁾

Model	PG411	PG411-SH	PG411-SH-DUV	PG511-DFG	PG711	PG711-DFG
Output wavelength tuni	ng range					
SH, DUV	-	210–410 nm	193–410 nm		_	
Signal	410–709 nm			-	1550–2020 nm	
Idler		710–2300 nr	n	-	2250–3350 nm	
DFG		_	2300–10000 nm	_	3350–16000 nm	
DFG2 (up to 16000 nm)	-			inquire	_	
Output pulse energy 2)				· · · ·		
SH, DUV	-	100 µJ 3)	50 µJ 3)	_		
Signal		700 µJ		-	500 μJ	
Idler 4)		250 µJ		-		100 µJ
DFG		_		> 200 µJ at 3700 nm, >40 µJ at 10000 nm	-	20 µJ ⁵)
Max pulse repetition rate	50 Hz			50 Hz	1000 Hz	
Linewidth		< 3 cm ^{-1 6)}		< 2 cm ⁻¹	< 0.8 cm ⁻¹	< 1 cm ⁻¹
Linewidth Idler	< 5 cm ^{-1 6)}				-	
Typical pulse duration 7)	~15 ps			~20 ps		~70 ps
Scanning step						
SH, DUV	-	C).01 nm		-	
Signal	0.1 nm					
Idler				1 nm		
DFG		-				1 nm
Typical beam diameter ⁸⁾	~ 4 mm			~ 9 mm	~ 3 mm	
Beam divergence 9)				< 2 mrad		
Beam polarization ⁹⁾						
SH, DUV	– vertical		vertical		-	
Signal	horizontal			vertical horizontal		
ldler		vertical		horizontal	١	vertical
DFG	-			horizontal	-	horizontal

¹⁾ Due to continuous improvement, all specifications are subject to change without notice. Parameters marked typical are not specifications. They are indications of typical performance and will vary with each unit we manufacture. Unless stated otherwise, all specifications are measured at 450 nm for PG411 units, 800 nm for PG511 units, and 1620 nm for PG711 units and for basic system without options.

- ²⁾ Pulse energies are specified at selected wavelengths. See typical tuning curves for pulse energies at other wavelengths.
- ³⁾ Measured at 280 nm for SH and 200 nm for DUV.
- ⁴⁾ Measured at 1000 nm for PG411 units, 1620 nm for PG511, and 3000 nm for PG711 units.

- ⁵⁾ Measured at 10000 nm.
- $^{6)}$ Linewidth for signal (409 710 nm) < 3 cm $^{1},$ linewidth for idler and SH-DUV (710 2300 nm and 193 409 nm) < 5 cm $^{1}.$
- ⁷⁾ Estimated FWHM assuming pump pulse duration 30 ps at 1064 nm for PG411 and PG511 units, and 90 ps at 1064 nm for PG711 units.
- ⁸⁾ Beam diameter is measured at 1/e² level and can vary depending on the pump pulse energy.
- ⁹⁾ Full angle measured at FWHM level.



Femtosecond Lasers

Picosecond Lasers

Other Ekspla Products

PGx11 SERIES

SPECIFICATIONS ¹⁾

Model	PG411	PG411-SH	PG411-SH-DUV	PG511-DFG	PG711	PG711-DFG
PUMP LASER REQUIR	EMENTS					
Recommended pump source	PL2231 + APL2100-TRAIN-H411			PL2231 + H500- APL2100-TRAIN	PL2211A TR	
Min. pump energy or po	ower ¹⁰⁾					
at 1064 nm	– 2 mJ			(10 mJ)	5 mJ at 1 kHz	
at 532 nm	_			5 mJ (8 mJ)		
at 355 nm		5 mJ (10 mJ)		-	
Pulse duration ¹¹⁾				9	0 ps	
Bream polarization at pump wavelength		vertical		horizontal		
Beam size ¹²⁾				2.	5 mm	
Beam divergence	< 0.5 mrad					
Beam profile	homogeneous, without hot spots					
PHYSICAL CHARACTE	RISTICS					
Size (W \times L \times H)	456 × 1026 × 244 mm 456 × 1226 × 244 mm					456 × 1026 > 244 mm
OPERATING REQUIRE	MENTS					
Room temperature	15−30 °C					
Room temperature stability	± 2 °C					
Power requirements	100–240 V single phase, 47–63 Hz					
Power consumption	< 300 W					

energy or power, while the value in brackets represents single pulse energy.

pulse duration options. $^{\scriptscriptstyle 12)}\,$ Beam diameter measured at 1/e² level.

RECOMMENDED UNITS ARRANGEMENT ON OPTICAL TABLE

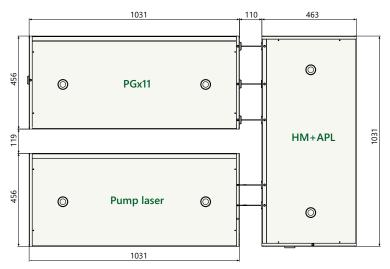


Fig 1. Arrangement of pump laser and PGx11 unit on optical table



%EKSPLA

PICOSECOND TUNABLE SYSTEMS

Pulse energy, µJ

PGx11 SERIES

TUNING CURVES

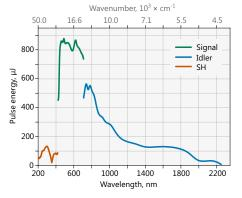
Note: The energy tuning curves

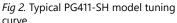
are affected by air absorption

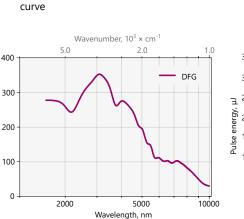
due narrow linewidth. These pictures present pulse energies

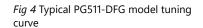
where air absorption is

negligible.









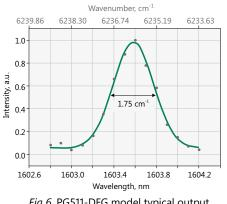
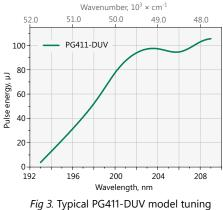


Fig 6. PG511-DFG model typical output linewidth



curve

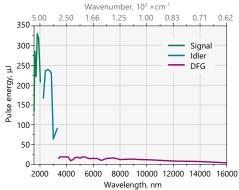


Fig 5. Typical PG711-DFG model tuning curve. *Pump energy: 2.5 mJ at 1064 nm, 1 kHz repetition rate*

Nanosecond Lasers

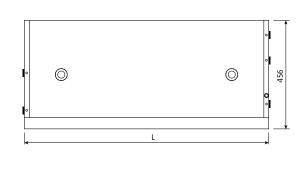


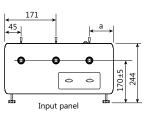
Picosecond Lasers

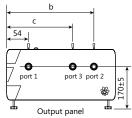
Picosecond Tunable Systems

PGx11 SERIES

OUTLINE DRAWINGS







OUTPUTS PORTS

Model	L, mm	a, mm	b, mm	c, mm	Port 1	Port 2	Port 3
PG411	1026	×	411	×	420–709 nm, 710–2300 nm	420–709 nm, 710–2300 nm	-
PG411-SH	1226	×	411	×	420–709 nm, 710–2300 nm	210–419 nm, 420–709 nm, 710–2300 nm	-
PG411-SH/DUV	1226	235	411	331	420–709 nm, 710–2300 nm	210–419 nm, 420–709 nm, 710–2300 nm	192–209.95 nm

Fig 7. PG411 model external dimensions

ORDERING INFORMATION

Note: Laser must be connected to the mains	Model	Optional tuning range extension
electricity all the time. If there will be no mains electricity for longer that 1 hour then laser (system) needs warm up for a few hours before switching on.	PG411 → ps 355 nm pump PG511 → ps 532 nm pump PG711 → ps 1064 nm pump	SH (PG411) → 210–420 SH/DUV (PG411) → 193–420 DFG (PG511) → 2300–100 DFG (PG711) → 3350–160

PGx11-SH

tuning r	rang	e extension
1)	\rightarrow	210-420 nm
(PG411)	\rightarrow	193–420 nm
511)	\rightarrow	2300-10000 nm
711)	\rightarrow	3350-16000 nm

