PICOSECOND TUNABLE SYSTEMS

PGx01 • PGx11 • PT277-XIR • PT277 • PT403

PGx11 SERIES



PGx11 series optical parametric devices employ advanced design concepts in order to produce broadly tunable picosecond pulses with nearly Fourier-transform limited linewidth and low divergence. High brightness output beam makes the PGx11 series units an excellent choice for advanced spectroscopy applications.

Optical layout of PGx11 units consists of Synchronously pumped Optical Parametric Oscillator (SOPO) and Optical Parametric Amplifier (OPA). SOPO is pumped by a train of pulses at approx. 87 MHz pulse repetition rate. The output from SOPO consists of a train of pulses

with excellent spatial and spectral characteristics, determined by the SOPO cavity parameters.

OPA is pumped by a single pulse temporally overlapped with SOPO output. After amplification at SOPO resonating wavelength, the PGx11 output represents a high intensity single pulse on top of a low-intensity train, while in all other spectral ranges (idler for PG411 and PG711, signal for PG511, also DFG stages) only a single high intensity pulse is present.

Three models designed for pumping by up to the 3rd harmonic of Nd:YAG laser are available.

Transform Limited Broadly Tunable Picosecond OPA

FEATURES

- ▶ 2 cm⁻¹ or **1 cm**⁻¹ linewidth
- ▶ High brightness picosecond pulses at 50 Hz or at up to 1 kHz pulse repetition rate
- ► Nearly Fourier-transform limited linewidth
- ▶ Low divergence <2 mrad
- ► Hands-free wavelength tuning
- ► Tuning range from **193 nm** to **16000 nm**
- ▶ PC control
- ▶ Remote control via keypad

APPLICATIONS

- Time resolved pump-probe spectroscopy
- ► Laser-induced fluorescence
- ▶ Infrared spectroscopy
- Nonlinear spectroscopy: vibrational-SFG, surface-SH, Z-scan, pump probe
- Other laser spectroscopy applications

Available models

Model	Features
PG411	Model has a tuning range from 410 to 2300 nm and is optimized for providing highest pulse energy in the visible part of the spectrum. When combined with an optional Second Harmonic Generator (SHG) and Sum Frequency Generator (-DUV), it offers the widest possible tuning range – from 193 to 2300 nm.
PG511	Model has a tuning range 2300–10000 nm. PG411 and PG511 models are designed to be pumped by PL2230 series lasers with a 50 Hz pulse repetition rate.
PG711	Model has 1 kHz pulse repetition rate and uses DPSS mode-locked laser of the PL2210 series for pumping. When pumped with pulses of 90 ps duration, linewidths of less than 1 cm $^{-1}$ were measured in the spectral range up to 16 μ m, which makes this device an excellent choice for time-resolved or nonlinear infrared spectroscopy.



Microprocessor based control system provides automatic positioning of relevant components, allowing hands free operation. Nonlinear crystals, diffraction grating and filters are rotated by ultra-precise stepper motors in microstepping mode, with excellent reproducibility.

PICOSECOND TUNABLE SYSTEMS

Precise nonlinear crystal temperature stabilization ensures long-term stability of generated wavelength and output power.

For customer convenience the system can be controlled through USB (VCP, ASCII commands), RS232 (ASCII commands), LAN (REST API)

or RS232 (ASCII commands), LAN (REST API) depending on the system configuration or a remote control pad. Both options allow easy control of system settings.

Available standard models are summarized in a table below. Please inquire for custom-built versions.

SPECIFICATIONS 1)

Model	PG411	PG411-SH	PG411-SH-DUV	PG511-DFG	PG711	PG711-DFG	
Output wavelength tunir	ng range						
SH, DUV	_	210–410 nm	193–410 nm		-		
Signal	410–709 nm			-	1550–2020 nm		
Idler		710–2300 nr	n	-	2250–3350 nm		
DFG	_			2300–10000 nm	-	3350–16000 nm	
DFG2 (up to 16000 nm)	-			inquire	-		
Output pulse energy 2)							
SH, DUV	_	100 µJ ³)	50 μJ ³⁾		-		
Signal		700 µJ		-	500 μJ		
Idler 4)		250 µJ		-	100 μJ		
DFG	-			> 200 µJ at 3700 nm, > 40 µJ at 10000 nm	_	20 μJ ⁵⁾	
Max pulse repetition rate	50 Hz			50 Hz	1000 Hz		
Linewidth	< 3 cm ^{-1 6)}			< 2 cm ⁻¹	< 1 cm ⁻¹		
Linewidth Idler	< 5 cm ^{-1 6)}			-			
Typical pulse duration 7)	~20 ps			~20 ps	~70 ps		
Scanning step							
SH, DUV	_	0	.01 nm		-		
Signal	0.1 nm						
Idler				1 nm			
DFG			_			1 nm	
Typical beam diameter ⁸⁾	~ 4 mm			~ 9 mm	~ 3 mm		
Beam divergence 9)				< 2 mrad			
Beam polarization 9)							
SH, DUV	– vertical		ertical	-			
Signal	horizontal			vertical horizontal			
Idler	vertical			horizontal	V	ertical	
DFG		_		horizontal	_	horizontal	

- Due to continuous improvement, all specifications are subject to change without notice. Parameters marked typical are not specifications. They are indications of typical performance and will vary with each unit we manufacture. Unless stated otherwise, all specifications are measured at 450 nm for PG411 units, 800 nm for PG511 units, and 1620 nm for PG711 units and for basic system without options
- Pulse energies are specified at selected wavelengths. See typical tuning curves for pulse energies at other wavelengths.
- 3) Measured at 280 nm for SH and 200 nm for DUV.
- Measured at 1000 nm for PG411 units, 1620 nm for PG511, and 3000 nm for PG711 units.

- 5) Measured at 10000 nm.
- $^{6)}$ Linewidth for signal (409 710 nm) < 3 cm $^{-1}$, linewidth for idler and SH-DUV (710 - 2300 nm and 193 - 409 nm) < 5 cm⁻¹
- 7) Estimated FWHM assuming pump pulse duration 30 ps at 1064 nm for PG411 and PG511 units, and 90 ps at 1064 nm for PG711
- 8) Beam diameter is measured at 1/e² level and can vary depending on the pump pulse energy.
- 9) Full angle measured at FWHM level.





SPECIFICATIONS 1)

PICOSECOND TUNABLE SYSTEMS

Model	PG411	PG411-SH	PG411-SH-DUV	PG511-DFG	PG711	PG711-DFG	
PUMP LASER REQUIR	EMENTS						
Recommended pump source	PL2231 + APL2100-TRAIN-H411			PL2231 + H500- APL2100-TRAIN	PL2211A TR		
Min. pump energy or po	ower 10)						
at 1064 nm	_		2 mJ	(10 mJ)			
at 532 nm	-			5 mJ (8 mJ)	5 mJ at 1 kHz		
at 355 nm		5 mJ (10 mJ)	_			
Pulse duration 11)	29 ± 5 ps				90 ps		
Bream polarization at pump wavelength	vertical			horizontal			
Beam size 12)			7 mm	2.5 mm			
Beam divergence	< 0.5 mrad						
Beam profile	homogeneous, without hot spots						
PHYSICAL CHARACTE	RISTICS						
Size (W × L × H)	456 × 1026 × 244 mm	456 × 12	226 × 244 mm	PL2231: 456 × 1026 × 244 mm H500-APL2100-TRAIN: 456 × 1026 × 244 mm		456 × 1026 × 244 mm	
OPERATING REQUIRE	MENTS						
Room temperature	15-30 °C						
Room temperature stability	± 2 °C						
Power requirements	100-240 V single phase, 47-63 Hz						
Power consumption	< 300 W						

The first number represents pulse train energy or power, while the value in brackets represents single pulse energy.

- At FWHM level. Inquire for other available pulse duration options.
- ¹²⁾ Beam diameter measured at 1/e² level.

RECOMMENDED UNITS ARRANGEMENT ON OPTICAL TABLE

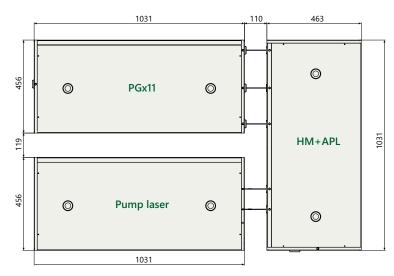


Fig 1. Arrangement of pump laser and PGx11 unit on optical table



TUNING CURVES

PICOSECOND TUNABLE SYSTEMS

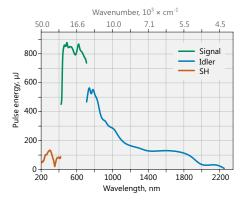
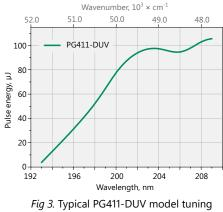


Fig 2. Typical PG411-SH model tuning curve



curve

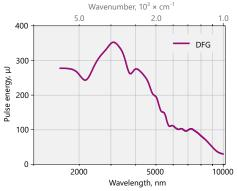


Fig 4 Typical PG511-DFG model tuning

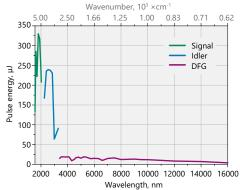


Fig 5. Typical PG711-DFG model tuning curve. Pump energy: 2.5 mJ at 1064 nm, 1 kHz

repetition rate

Note: The energy tuning curves are affected by air absorption due narrow linewidth. These pictures present pulse energies where air absorption is negligible.

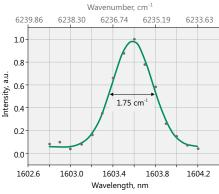
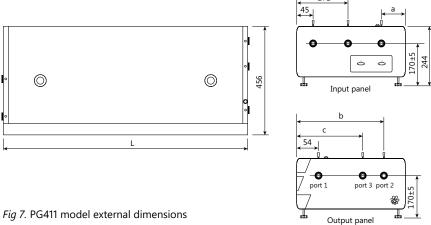


Fig 6. PG511-DFG model typical output linewidth

OUTLINE DRAWINGS

PICOSECOND TUNABLE SYSTEMS



OUTPUTS PORTS

Model	L, mm	a, mm	b, mm	c, mm	Port 1	Port 2	Port 3
PG411	1026	×	411	×	420-709 nm, 710-2300 nm	420-709 nm, 710-2300 nm	_
PG411-SH	1226	×	411	×	420-709 nm, 710-2300 nm	210-419 nm, 420-709 nm, 710-2300 nm	-
PG411-SH/DUV	1226	235	411	331	420-709 nm, 710-2300 nm	210-419 nm, 420-709 nm, 710-2300 nm	192-209.95 nm

ORDERING INFORMATION

Note: Laser must be connected to the mains electricity all the time. If there will be no mains electricity for longer that 1 hour then laser (system) needs warm up for a few hours before switching on.

PGx11	-SH - 	
Model	Optional tuning range	extension
PG411 → ps 355 nm pump	SH (PG411) → 21	0-420 nm
PG511 → ps 532 nm pump	SH/DUV (PG411) → 19	3-420 nm
PG711 → ps 1064 nm pump	DFG (PG511) → 23	300-10000 nm
	DFG (PG711) → 33	350-16000 nm

