# High Energy Flash Lamp Pumped Picosecond Amplifiers



### **APL HE** SERIES

#### **APPLICATIONS**

- ▶ Time resolved spectroscopy
- ▶ SFG/SHG spectroscopy
- Nonlinear spectroscopy
- ▶ OPCPA pumping
- ▶ OPG/OPA pumping
- Remote laser sensing
- ► Satellite ranging
- Other spectroscopic and nonlinear optics applications...

#### **FEATURES**

- Flash lamp pumped picosecond amplifiers
- ▶ Pulse energies up to 2.2 J
- ▶ **20 300 ps** pulse duration
- ▶ 10 Hz pulse repetition rate
- Diode pumped regenerative amplifier
- Internal or external seeding source
- Advanced beam shaping for high pulse energy

- ► Thermally induced birefringence compensated design
- Less than 10 ps RMS jitter synchronization pulses for streak camera triggering
- ➤ Control through USB and LAN interfaces with supplied Windows control software (RS232 optional)
- ▶ Vacuum image relay system

- Optional temperature stabilized second, third and fourth harmonic generators
- Optional extremely precise synchronization to external RF signal with PLL option
- Optional Gaussian like spatial beam profile with Gaussian fit
  > 85% in near field
- Optional reduced pulse duration to 20 ps

High energy APL series amplifiers are designed to produce high energy picosecond pulses at 1064 nm. High pulse energy, excellent pulse-to-pulse energy stability, superior beam quality makes these amplifiers well suited for applications like OPCPA pumping, non-linear optics and others.

## Regenerative amplifier / Power amplifier design

APL series amplifiers are designed to be seeded by external seeding source. Diode pumped regenerative amplifier ensures amplification of seed signal to stable mJ level pulse for amplification in linear amplifiers. Advanced beam shaping ensures smooth, without hot spots beam spatial profile at the laser output. Low light depolarization level allows high efficiency generation of up to 4th harmonic with optional build-in harmonic generators. Alternatively Ekspla can offer an internal seeder meeting customer's requirements.

#### **Build-in harmonic generators**

Angle-tuned non-linear crystals harmonic generators mounted in temperature stabilized heaters are used for second, third and fourth harmonic generation. Harmonic separation system is designed to ensure high spectral purity of radiation and direct it to the output ports.

## Simple and convenient laser control

For customer convenience the amplifier can be controlled through USB and LAN interfaces (RS232 as optional). The amplifier can be controlled from personal computer with supplied software for Windows operating system.



**APL HE** series

### PICOSECOND LASERS

#### **SPECIFICATIONS**

Model	APL30010	APL60010	APL1k10	APL2k10
MAIN SPECIFICATIONS 1)				
Output energy				
Fundamental	300 mJ	600 mJ	1 000 mJ	2 200 mJ <sup>2) 3)</sup>
SH output 4) 5)	200 mJ	400 mJ	650 mJ	1 400 mJ
TH output 4)	90 mJ	180 mJ	300 mJ	660 mJ
FH output 4)	30 mJ	60 mJ	100 mJ	220 mJ
Pulse repetition rate	10 Hz	10 Hz	10 Hz	10 Hz
Pulse duration 6)	90 ± 10 ps	90 ± 10 ps	90 ± 10 ps	90 ± 10 ps
Pulse energy stability 7)				
Fundamental	≤ 0.6 %	≤ 0.6 %	≤ 0.6 %	≤ 0.6 %
SH output 4)	≤ 0.8 %	≤ 0.8 %	≤ 0.8 %	≤ 0.8 %
TH output 4)	≤ 2 %	≤ 2 %	≤ 2 %	≤ 2 %
FH output 4)	≤ 3 %	≤ 3 %	≤ 3 %	≤ 3 %
Long-term power drift 8)	± 2 %	± 2 %	± 2 %	± 2 %
Beam spatial profile	Super-Gaussian 9)	Super-Gaussian 9)	Super-Gaussian 9)	Super-Gaussian 9)
Beam diameter 10)	9 mm	~11 mm	~17 mm	~23 mm
Beam pointing stability 11)	≤ 30 µrad	≤ 30 µrad	≤ 30 µrad	≤ 30 µrad
Beam divergence	≤ 0.5 mrad	≤ 0.5 mrad	≤ 0.5 mrad	≤ 0.5 mrad
Pre-pulse contrast 12)	> 200:1	> 200:1	> 200:1	> 200:1
Optical pulse jitter <sup>13)</sup>				
Trig out	≤ 100 ps	≤ 100 ps	≤ 100 ps	≤ 100 ps
Pre-Trig out	≤ 50 ps	≤ 50 ps	≤ 50 ps	≤ 50 ps
With –PLL option	≤ 2 ps	≤ 2 ps	≤ 2 ps	≤ 2 ps
Polarization	Linear	Linear	Linear	Linear
PHYSICAL CHARACTERISTICS 14)				
Laser head size (W×L×H mm)	600 × 1200 × 300	600 × 1500 × 300	600 × 1800 × 300	900 × 1800 × 300
Power supply size (W×L×H mm)	553 × 600 × 650	553 × 600 × 830	553 × 600 × 1230	553 × 600 × 1230
Umbilical length 15)	2.5 m	2.5 m	2.5 m	2.5 m
OPERATING REQUIREMENTS 16)				
Electrical power	200 – 240 V AC, single-phase, 47 – 63 Hz	200 – 240 V AC, single-phase, 47 – 63 Hz	208, 380 or 400 V AC, three-phase, 50/60 Hz <sup>17)</sup>	208, 380 or 400 V AC, three-phase, 50/60 Hz <sup>17)</sup>
Power consumption 18)	≤ 2 kVA	≤ 2.5 kVA	≤ 4.5 kVA	≤ 7 kVA
Water supply ≤ 3 l/min, 2 Bar, max 20 °C		≤ 6 l/min, 2 Bar, max 20 °C	≤ 12 l/min, 2 Bar, max 20 °C	≤ 14 l/min, 2 Bar, max 15 °C
Operating ambient temperature	22 ± 2 °C	22 ± 2 °C	22 ± 2 °C	22 ± 2 °C
Storage ambient temperature	15 – 35 °C	15 – 35 °C	15 – 35 °C	15 – 35 °C
Relative humidity (non-condensing)	≤ 80 %	≤ 80 %	≤ 80 %	≤ 80 %
Cleanness of the room	ISO Class 7	ISO Class 7	ISO Class 7	ISO Class 7

- Due to continuous improvement, all specifications are subject to change without notice. The parameters marked 'typical' are indications of typical performance and will vary with each unit we manufacture. Presented parameters can be customized to meet customer's requirements. All parameters measured at 1064 nm if not stated otherwise.
- <sup>2)</sup> 2 200 mJ energy is achieved with Super-Gaussian spatial beam profile of 11th or higher order (with steep edges). If lower order Super-Gaussian is required maximum pulse energy will be limited to 2 000 mJ.
- 2 500 mJ output energy is available upon request with longer pulse duration.
- Harmonic outputs are optional. Specifications valid with respective harmonic module purchased. Outputs are not simultaneous.

- 5) Second harmonic specification is valid when only SH option is ordered. If TH/FH options are orders second harmonic efficiency is reduced to ~50 %.
- <sup>6)</sup> Standard pulse duration is 90 ps. Other pulse durations can be ordered within range of 20 ps – 300 ps. Shortening the pulse duration below 90 ps will reduce the output energy proportionally.
- 7) Under stable environmental conditions, normalized to average pulse energy (RMS, averaged from 60 s).
- Measured over 8 hours period after 30 min warm-up when ambient temperature variation is less than ±2 °C.
- 9) Super-Gaussian spatial mode of 6-11th order in near field.





#### PICOSECOND LASERS

**APL HE** series

- 10) Beam diameter is measured at signal output at 1/e² level for Gaussian beams and FWHM level for Super-Gaussian beams.
- Beam pointing stability is evaluated as movement of the beam centroid in the focal plane of a focusing element (RMS, averaged
- 12) 1000:1 contrast available upon request.
- 13) Optical pulse jitter with respect to electrical outputs:

  - Trig out > 3.5 V @ 50  $\Omega$  Pre-Trig out > 1 V @ 50  $\Omega$
  - PLL option > 1 V @ 50 Ω

- 14) System sizes are preliminary and depend on customer lab layout and additional options purchased.
- 15) Longer umbilical with up to 10 m available upon request.
- The laser and auxiliary units must be settled in such a place void of dust and aerosols. It is advisable to operate the laser in air conditioned room, provided that the laser is placed at a distance from air conditioning outlets. The laser should be positioned on a solid worktable. Access from one side should be ensured.
- $^{17)}$  Voltage fluctuations allowed are +10 % / -15 %from nominal value.
- Required current rating can be calculated by dividing power rating by mains voltage. Power rating is given in apparent power (kVA) for systems with flash lamp power supplies and in real power (kW) for systems without flash lamp power supplies where reactive power is neglectable.

#### **OPTIONS**

Option	Description	Comment
-P20300	Custom pulse duration between 20 ps and 300 ps	Available with internal and external seeder. Shortening the pulse duration below 90 ps will reduce the output energy proportionally
-G	Gaussian like spatial beam profile	Reduces the output energy of fundamental by $\sim\!80~\%$
-FS	External seeder input via motorized spectral broadening stage	Requires > 1.5 nJ per pulse @ 800 nm, ≤ 100 fs
-PLL	Phase Lock Loop option for precise lock to external RF signal	Electrical to optical signal jitter ≤ 3 ps
-SH/TH/FH	Second, third and fourth harmonic outputs	Conversion efficiency from fundamental respectively ~50 %, ~30 % and ~10 %. Harmonic outputs not simultaneous with fundamental output
-AW	Water-to-Air cooling	Replaces or supplements Water-to-Water cooling unit. Heat dissipation equals total power consumption

#### **POWER SUPPLY**

Cabinet	Usable height	Height H, mm	Width W, mm	Depth D, mm
MR-9	9 U	455.5 (519 <sup>1)</sup> )	553	600
MR-12	12 U	589 (653 <sup>1)</sup> )	553	600
MR-16	16 U	768 (832 <sup>1)</sup> )	553	600
MR-20	20 U	889 (952 <sup>1)</sup> )	553	600
MR-25	25 U	1167 (1231 ¹))	553	600

<sup>1)</sup> Full height with wheels.

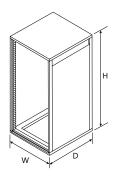


Fig 1. Typical APL laser system power supply dimensions (MR rack used depends on the laser model)



Fig 2. Integrated multi-channel high energy APL pump lasers into OPCPA



#### **PERFORMANCE**

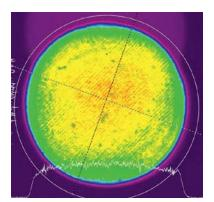


Fig 3. Typical High Energy APL amplifier system near field beam profile at 1064 nm (imaged from laser output)

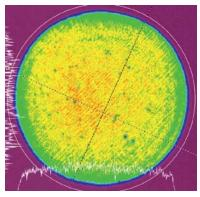


Fig 4. Typical High Energy APL amplifier system near field beam profile at 532 nm (imaged from SH crystal)

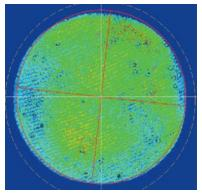


Fig 5. Typical High Energy APL amplifier system near field beam profile at 355 nm (imaged from TH crystal)

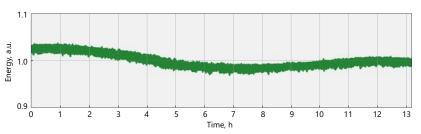


Fig 6. Typical long-term energy stability of High Energy APL system

#### **OUTLINE DRAWINGS**

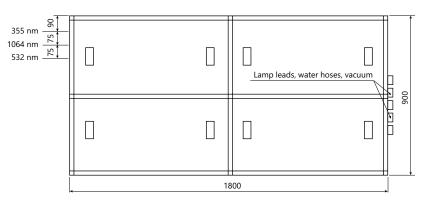


Fig 7. Typical APL2k10 laser system external dimensions

#### ORDERING INFORMATION

Note: Laser must be connected to the mains electricity all the time. If there will be no mains electricity for longer that 1 hour then laser (system) needs warm up for a few hours before switching on.

